

Asian Journal of Soil Science and Plant Nutrition

3(3): 1-12, 2018; Article no.AJSSPN.44164 ISSN: 2456-9682

# Evaluation of Nitrogen Sources and Polymer Coated Fertilizers on Wheat Yield in Sandy Soil

Rehab H. Hegab<sup>1\*</sup>

<sup>1</sup>Department of Soil fertility and Microbiology, Desert Research Center, El-Mataria, Cairo, Egypt.

Author's contribution

The sole author designed, analyzed, interpreted and prepared the manuscript.

#### Article Information

DOI: 10.9734/AJSSPN/2018/44164 <u>Editor(s):</u> (1) Dr. Tancredo Souza, Professor, Department of Life Sciences, Centre for Functional Ecology, University of Coimbra, Portugal. (1) Kyi Moe, Yezin Agricultural University, Myanmar. (2) Addam Kiari Saidou, National Institute of Agricultural Research of Niger, Niger. Complete Peer review History: <u>http://www.sciencedomain.org/review-history/26495</u>

Original Research Article

Received 4<sup>th</sup> July 2018 Accepted 18<sup>th</sup> September 2018 Published 3<sup>rd</sup> October 2018

# ABSTRACT

Controlled-release fertilizers are the novel and most technically advanced way of supplying mineral nutrients to crops. Compared to conventional fertilizers, their gradual pattern of nutrient release better meets plant needs, minimizes leaching, and therefore improves fertilizer use efficiency. A field experiment was carried out to study the effects of different nitrogen sources, application times, and nitrogen rates at south El-kantra Research Station, Desert Research Center, North Sinai, Egypt. The study aimed to investigate nitrogen rates at 107,160, and 214 kg/ha on wheat yield components, nutrients content and uptake by straw and grains of wheat crop (var. Sakha 93) and the level of available nutrients in the soil.

The study revealed that increasing the application rate of N, increased yield components, nutrients content and uptake of wheat as well as increased the elements in soil. Application of 214 kg/ha of Polymer-Coated Urea (PCU) at the heading stage resulted the highest yield and recorded 6.37, 3.02, 3.35 ton/fed and 51 g for dry weight of biological yield, grain, shoots and 1000-grain, respectively. This study highlights the efficiency of fertilizers that can be significantly improved with the use of PCU as N sources and subsequently minimise the pollution hazard with other studied N sources. The highest value of N recovery efficiency (41.88%) was recorded by application of 214 kg/ha PCU at the heading stage when compared with the conventional source.

\*Corresponding author: E-mail: drrehabhh@yahoo.com;

Keywords: N fertilizers; Polymer-Coated Urea (PCU); nutrients uptake; efficiency of fertilizers; wheat production.

#### **1. INTRODUCTION**

Nitrogen plays an essential role in plant growth: it is a major component of the building blocks of almost all plant structures such as proteins, and chlorophyll. The enzymes optimal concentration of N increases leaf area, photosynthetic processes, and net assimilation rate which eventually contribute towards higher grain yield. In most of the soils, ammonium is quickly converted to nitrate, which is not held in soil particles and is easily dissolved in water; thus it is susceptible to leaching. Therefore, timing and rates of nitrogen has effect on the plant growth and environment.

Overuse of fertilizers is one of the primary reasons for the degradation of environment and soil. Slow release fertilizers are the most technically basic way of supplying mineral nutrients to crops in compare to conventional fertilizers; their gradual pattern of nutrient release meets plant needs, minimizes leaching, and therefore improves fertilizer use efficiency [1].

Nitrogen-recovery efficiency for cereal production has been estimated globally at only 33% [2]. Some of the N has not been used by the crop due to an assumption of lost through denitrification, runoff, volatilization, and leaching. Such losses raise concerns about water contamination and greenhouse gas emissions in the environment. Low use efficiency of fertilizer N also reduces economic returns from fertilizer inputs. Nitrogen-use efficiency (NUE) can be improved by reducing N losses [3].

Controlled release N fertilizers or CRN composed of urea with a polymer coating. Polymer-coated urea (PCU) fertilizers use a hydrophobic coating that temporarily isolates the urea prill from the soil environment. These polymer coatings may be resins or mineral-based products that act as semipermeable membranes or impermeable membranes with tiny pores. Nutrient release through these membranes is controlled by the properties of the coating material, i.e., its permeability characteristics as affected by temperature and moisture.

Controlled Release Nitrogen (CRN) sources are a group of N fertilizers that may remove or reduce labour intensive and costly in-season N applications, as well as increase NUE. CRN releases N at controlled rates to retain maximum growth and minimize N loss. The two primary forms of CRN are compounds of low solubility and coated water-soluble fertilizers [4]. Previous studies with CRN, has been mostly unsuccessful in potatoes as the N release was too early and unpredictable, resulting in delays in tuberization and yield loss.

PCU fertilizers are one kind of CRN that have the potential to provide enhanced N release timing. One such PCU is Environmentally Smart Nitrogen (ESN, Agrium U.S. Inc., Denver, CO). ESN is considered to release N to the crop with supplementary control and predictability with a micro-thin polymer coating. The N release rate is controlled by soil temperature that coincides with plant growth and nutrient demand. The process of release is called temperature-controlled diffusion. In this process, water moves into the fertilizer granule through the coating and dissolves the N into solution. As temperature increases, N moves out through the polymer coating into the soil solution [5,6].

CRN fertilizer consists of urea with a polymer coating which is permeable to water and gradually releases N in response to increasing temperatures over the growing season [7]. It costs around 15 to 30% more than uncoated urea and considerably less than other such fertilizer products or earlier generation coated fertilizers [8 and 9], which makes it a more attractive product for use for field crops. Field experiment of grains and potato indicated that PCU may increase crop yield, reduce the need for split N application, and decrease NO<sub>3</sub>-N leaching compared to conventional N fertilizers [9-14]. However, the crop yield response was mostly dependent on soil moisture, and little difference should be expected where the risk of N loss is minimum [15, 16].

The study aims to constitute comparisons of PCU with a variety of conventional N fertilizers and application practices on growth, yield and N, P and K nutritional status in wheat crop grown in a sandy soil and finally to compare N-use efficiency as Recovery use efficiency of N (RUE), physiological use efficiency of N (PUE) and Agronomy use efficiency of N (AUE) of PCU against the conventional N fertilizer.

#### 2. MATERIALS AND METHODS

A field experiment was carried out on wheat cultivated during two successive seasons (2014-2015) at south El -kantra Research Station of Desert Research Center, North Sinai, Egypt (Latitude: 30°53'27" N; Longitude: 32°44' 67" E). The objective was to study the effects of three nitrogen sources (ammonium nitrate (AN, 33 % N), ammonium sulphate (AS, 20.5% N) and the polymer coated urea (PCU, 43% N), two application timing (a basal N fertilization one time after one month of germination and as twice-split equal fertilisation, the first was added after one month of germination and the other dose at the heading stage of plant growth) and four nitrogen rates (0, 107, 160 and 214 kgN/ha) on the chemical composition and productivity of wheat. The recommended dose of NPK fertilizers for wheat was 214 kg N/ha (as ammonium 71 kg  $P_2O_5$ /ha (as ordinary sulphate). superphosphate) and 120 kg  $K_2O/ha$  (as potassium sulphate) [17]. The experimental design was randomized complete block design split-split plots where nitrogen sources treatments were represented in the main plots. Application timings were in the sub-main plots and N rates were in the sub-sub-main plots. Each treatment included three replicates. This experiment contained 24 treatments. The plot area was 10.5 m<sup>2</sup> (3.5 long × 3 wide). Yield parameters were recorded for two seasons. Sprinkler irrigation system for irrigation the grown plants was used in the experiment. Wheat grains (var. Sakha 93) were sown on 17<sup>th</sup> November in both the seasons. Wheat was harvested during May 2015 and 2016. Soil samples were collected from the studied plots (at depth 0-30 cm) for determinations of some physical and chemicai properties. Initial analysis is shown in Table 1. The following data were recorded.

#### 2.1 Growth and Yield Parameters

At maturity,  $1 \text{ m}^2$  in the center of each experimental plot was chosen to be harvested for the estimation of biological parameters (biological yields, dry weights of shoots and grain and 1000 grain weight).

#### 2.2 Determination of Nitrogen, Phosphorus and Potassium in Straw and Grain of Plant

N, P and K in both grain and shoots were determined in acid digested solution, which was prepared according to the method described by Cottenie et al. [18].

#### 2.3 Soil Properties of the Experiment

#### 2.3.1 Mechanical analysis

Mechanical analysis was determined according to the method described by Piper [19].

Table 1. Some	physical	and chemical
properties of	the initia	l studied soil

Depth	0-30 cm
Particle size distribution %	
Sand	90.5
Silt	2.7
Clay	6.88
Texture class	Sandy
pH (1:5) Suspension	8.6
EC(1:5) dS.m <sup>-1</sup> soil extract	0.61
Soluble ions (meq/L)	
Na	4.34
К	0.23
Са	0.876
Mg	0.605
CI	4.00
HCO <sub>3</sub>	1.77
SO <sub>4</sub>	0.281
Available nutrients (mg/kg)	
Ν	25
Р	1.47
К	32

#### 2.3.2 Chemical properties

Soil hydrogen potential (pH) was determined electrometrically in soil suspension 1:5 using bench Beckman Glass Electrode pH-Meter, total soluble salts (EC) were determined in soil suspension 1:5 were determined according to the method described by Jackson [20].

# 2.3.3 Determination of available nitrogen, phosphorus and potassium in soil

Available nitrogen in soil samples was extracted by 2M potassium chloride solution and determined according to the method described by Dhank and Johnson [21]. Available potassium and phosphorous were extracted by DTPA + ammonium carbonate solution and measurement according to the method described by Soltanpour [22].

#### 2.4 Nutrient Efficiency Parameters

Nutrient efficiency parameters were evaluated by using the following equations [23]:

**Recovery efficiency of N (RE) =** 100 x (N uptake kg/fed of treated- N uptake kg/fed of untreated)/ Applied N kg/fed

**Physiological efficiency of N (PE)** = (grain yield kg/fed of treated - grain yield kg/fed of untreated)/ (N uptake kg/fed of treated- N uptake kg/fed of untreated)

**Agronomy efficiency of N (AE)** = (grain yield kg/fed of treated - grain yield kg/fed of untreated)/ Applied N kg/fed

#### 2.5 Statistical Analysis

Data were statistically analyzed and the differences between the means of the treatments were considered significant when they were more than the least significant differences (L.S.D) at the 5% level by using computer program of Statistics version 9 [24]. Regression analyses were performed by using Statistical Product and Service Solutions (SPSS 18.0).

#### 3. RESULTS AND DISCUSSION

### 3.1 Effect of Nitrogen Sources, Application Times and Nitrogen Fertilizer Rates on Yield Component of Wheat

The wheat yield was significantly affected by the different treatments through two seasons (Table 2). The second season followed the same trend of the first season and mean values of two seasons were considered for the yield of both shoots and grains. Polymer-Coated Urea (PCU) showed a significantly higher increase of yield of wheat (dry weights of biological yields, shoot, grain as well as 1000-grain weight)as compared to conventional fertilizers (AS or AN). PCU applied at twice split produced higher yields at heading stage compared to one-split application. Also, yield increased significantly with increasing the rates of N fertilizers. The most effective treatment was 214 Kg N/ha of PCU when splitted the added fertilizer. The highest yield was recorded as 6.37, 3.02, 3.35 ton/fed and 51 (g) dry weights for biological yields, grain, shoot and 1000-grain weights, respectively. The PCU avoids at least some N losses. Wheat plants require nutrients continuously for the growth, but they absorb nutrients differently in quantity and speed as plants absorb critical elements in different plant growth stages. Nitrogen is an essential macronutrient that is required mostly for wheat production [25], but N deficiency adversely affect wheat growth as well as yield [26]. The release rate of PCU was slow in the first month, and then accelerated under the field condition: the successive releases of N from PCU

corresponds well to the requirements of N in the growth stages of wheat [27].

Hence using these materials once as a N source produced lower yields than applied in two equal doses. This may be due to loss of N through denitrification, leaching, or ammonia volatilization in single application. The loss mechanism was also supported by Blaylock et al. [4], Blackshaw et al. [12] and Nelson et al. [28] who reported that split-N application resulted in higher wheat biomass (2.77 Mg ha<sup>-1</sup>) and N uptake (28.5 kg ha<sup>-1</sup>) as compared to fall-applied N.

## 3.2 Effect of Nitrogen Sources, Application Times, and Nitrogen Fertilizer Rates on Nutrients Contents of Wheat

The study revealed that the N, P and K content (%) in straw and grain of wheat were significantly affected by the treatments (Table 3). The highest significant increase in nutrient content was recorded by using PCU when compared with As and AN. Also, the result showed that the values increased with increasing the rates of N fertilizers. The treatment, 214 kgN/ha of PCU applied twice split resulted the values of 0.900, 0.076 and 2.35% for N. P and K content. respectively in straw, while in seeds, the values were 2.627, 0.267 and 0.600%, respectively. It should be noted that the application of PCU (twice split) was as effective as (one time) application of either AS or AN. The second season followed the same trend of the first season [4,29,28] also reported that splitapplied N resulted in higher wheat tissue N concentration which is in accordance with the present study.

## 3.3 Effect of Application of Nitrogen Sources, Application Times and Nitrogen Fertilizer Rates on Nutrients Uptake by Wheat

The results from yield and nutrients content showed that the treatment PCU provided higher nutrients uptake by wheat plant during two seasons than other studied treatments (Table 4). The N, P and K uptake increased with increasing rate of N application for all the treatments. The highest significant increase was recorded for 214 kg N/ha of PCU at the heading stage treatment with the values of 30.17, 2.55 and 78.66 for N, P and K kg/fed uptake by straw, respectively. For seeds, the values were 84.18, 8.58 and 19.20

Hegab; AJSSPN, 3(3): 1-12, 2018; Article no.AJSSPN.44164

kg/fed uptake, respectively. The nutrients uptake in seeds and straw in the second season showed similar trends as the first season. These results could be due to the fact that successive releases of N from PCU corresponded well to the requirements of N in the growth stages of wheat. Nutrient release rates of PCU are known to be significantly affected by temperature and moisture content [30]. Thus, the N release longevity of PCU in field condition was longer when compared with the conventional fertilizers. In contrast, the rapid hydrolyses process of urea caused heavy N losses which is supported by [31], These results are in accordance with those reported [4,29]. Nelson et al. [28] who reported that split-applied N resulted in greater wheat tissue N concentration.

The relationship between total N uptake and wheat grain yields at timing of application of PCU has been depicted in Fig. 1. There was a good quadratic relationship between yield and N uptake at once time ( $R^2 = 0.9763$ ), and at spllited at heading stage ( $R^2 = 0.9957$ ). These indicate that the increasing rate of PCU fertilizer had a potential to increase the grain yield. This figure can be modified later according to target grain yields for economic considerations of the application rate of PCU fertilizer.

 Table 2. Effect of nitrogen sources, application times and nitrogen fertilizer rates on yield components of wheat

N sources	Time application	N Rates	Biological dry yield (t/fed.)	Grain dry weight t/fed.	Shoot dry weight t/fed.	1000 grains dry weight (g)
AS	Once	0	3.81	1.69	2.12	24.10
		107	3.96	1.93	2.03	32.57
		160	4.55	2.22	2.33	37.47
		214	5.35	2.55	2.80	45.15
	Twice split	0	3.87	1.72	2.15	24.40
		107	4.55	2.22	2.33	37.44
		160	5.23	2.55	2.68	43.08
		214	6.28	3.07	3.21	50.90
AN	Once	0	3.83	1.70	2.13	24.20
		107	4.17	2.04	2.13	33.35
		160	5.81	2.35	2.46	38.37
		214	6.05	2.83	2.95	46.23
	Twice split	0	3.89	1.73	2.16	24.30
		107	4.59	2.25	2.34	36.65
		160	5.27	2.58	2.70	42.16
		214	6.38	3.11	3.27	50.80
PCU	Once	0	3.85	1.71	2.14	24.30
		107	4.43	2.05	2.38	36.70
		160	5.54	2.68	2.86	44.30
		214	6.06	2.84	3.22	44.80
	Twice split	0	3.88	1.74	2.14	32.57
		107	4.78	2.40	2.38	44.00
		160	5.84	2.98	2.86	47.10
		214	6.37	3.02	3.35	51.00
LSD 0.05 fo	r N source		0.09	0.08	0.18	1.90
Time Applica	ation		0.1	0.04	0.02	0.20
N rates			0.09	0.11	0.13	2.15
N source x T	F. Application		0.16	0.09	0.18	1.92
N source x N	N rates		0.16	0.18	0.26	3.72
N rates x T.	Application		0.15	0.13	0.16	2.65
3 Factors			0.23	0.24	0.31	5.64

AS= ammonium sulphate; AN= Ammonium nitrate; PCU=polymer coated urea

Hegab; AJSSPN, 3(3): 1-12, 2018; Article no.AJSSPN.44164

# 3.4 Effect of Application of Nitrogen Sources, Application Times, and Nitrogen Fertilizer Rates on Nutrient Efficiency Parameters of Wheat

Recovery efficiency, physiological efficiency and agronomic efficiency of wheat were affected by the different studied treatments (Table 5). The highest value of recovery efficiency (41.88%) was obtained by adding 214 kgN/ha of PCU under split-application. Highest agronomic efficiency (8.08 kg grain/kg N uptake) was recorded by 160 kg N/ha of PCU under splitapplication due to more availability of N from PCU, while The highest value of physiological efficiency was obtained by 107 kgN/ha of PCU at one time N treatment. Also, increasing NPK dose decreased the physiological efficiency of wheat but it increased recovery efficiency and agronomic efficiency. The data also showed that with using only a rate of 160 kg N/ha of PCU source gave recovery efficiency higher than applying 214 kg N/ha of the ordinary source in both seasons. Controlled-release fertilizers are more effective in reducing N losses, stimulating plant growth, and increasing nitrogen use efficiency [32]. PCU has higher N recovery as compared to AS or AN. One time use of N fertilizers is less effective than split fertilizer treatments and is apparently subject to greater N loss by leaching since N is not recovered by the crop during the growing season. These results

are in accordance with the previous study of Salvagiotti and Miralles [33], Rehab [34], Chen et al. [35]. The lower recovery efficiency was possibly due to less availability of N due to lower grain yields during the particular year as endorsed by Yadvinder et al. [23].

### 3.5 Effect of Application of Nitrogen Sources, Application Times, and Nitrogen Fertilizer Rates on the Availability of N, P and K in Soil at the End of the Experiment

The availability of N, P and K in soil at the end of the experiment is presented in Fig. 2. The application of studied treatments increased the available elements in soil. PCU was superior in increasing the elements availability in soil when compared to other studied fertilizers. The treatment of 214 kg N/ha of PCU applied through provided two doses significantly hiaher concentration of available elements in soil than the conventional fertilizer at 0-30 cm soil depth and the values were 60, 2.07 and 64 mg/kg for available N, P and K, respectively. Due to the slow release nature, slowly released fraction of stored urea, additionally contributed to ponded water N concentration throughout the growing season. The results were streamlined with the previous studies of Ellison et al. [36], Heiniger et al. [37].

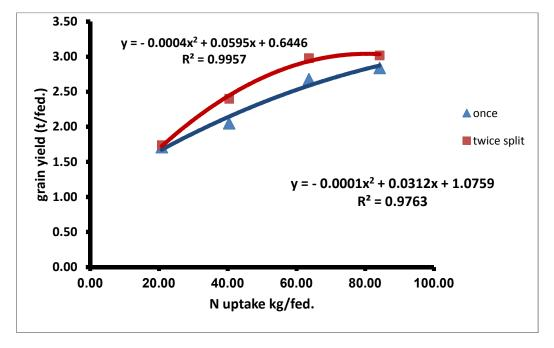
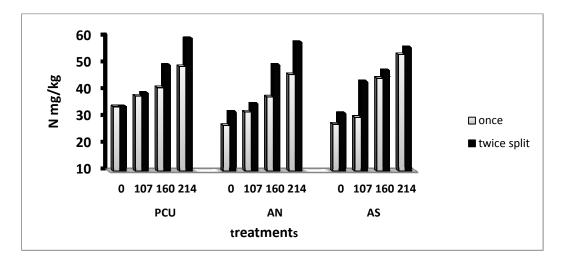


Fig. 1. Relationship between total N uptake and wheat grain yields

N sources	Time of application	N rates	Nut	rients cor straw (%		Nutrients content in seeds (%)		
			Ν	Р	Κ	Ν	Р	K
AS	Once	0	0.300	0.022	0.860	1.127	0.137	0.160
		107	0.507	0.037	1.347	1.590	0.14	0.340
		160	0.577	0.042	1.550	1.827	0.159	0.387
		214	0.697	0.051	1.870	2.200	0.191	0.467
	Twice split	0	0.330	0.024	0.890	1.157	0.143	0.167
		107	0.577	0.042	1.550	1.820	0.158	0.387
		160	0.663	0.049	1.780	2.093	0.182	0.443
		214	0.800	0.058	2.147	2.523	0.219	0.540
AN	Once	0	0.310	0.023	0.870	1.137	0.141	0.170
		107	0.493	0.048	1.457	1.660	0.1783	0.340
		160	0.567	0.056	1.677	1.913	0.187	0.387
		214	0.683	0.067	2.017	2.297	0.225	0.470
	Twice split	0	0.310	0.025	0.910	1.177	0.145	0.170
		107	0.493	0.054	1.660	1.820	0.162	0.370
		160	0.567	0.061	1.840	2.093	0.205	0.427
		214	0.683	0.074	2.213	2.523	0.247	0.510
PCU	Once	0	0.360	0.024	0.880	1.147	0.142	0.180
		107	0.400	0.026	1.707	1.327	0.156	0.290
		160	0.450	0.028	1.897	1.577	0.180	0.317
		214	0.683	0.035	2.023	1.877	0.199	0.370
	Twice split	0	0.320	0.260	0.940	1.187	0.147	0.190
		107	0.310	0.030	1.980	1.677	0.171	0.330
		160	0.700	0.051	2.043	2.127	0.213	0.410
		214	0.900	0.076	2.350	2.627	0.267	0.600
LSD 0.05 for	r N source		0.025	0.002	0.053	0.076	0.008	0.014
Time Application		0.001	0.001	0.003	0.006	0.001	0.002	
N rates		0.011	0.002	0.026	0.036	0.004	0.007	
N source x T	<ol> <li>Application</li> </ol>		0.025	0.002	0.053	0.077	0.008	0.014
N source x N	l rates		0.030	0.003	0.065	0.093	0.009	0.017
N rates x T.	Application		0.014	0.002	0.033	0.045	0.005	0.008
3 Factors			0.031	0.004	0.069	0.095	0.009	0.018

Table 3. Effect of nitrogen sources, application times and nitrogen fertilizer rates on nutrients
contents in grain and straw of wheat



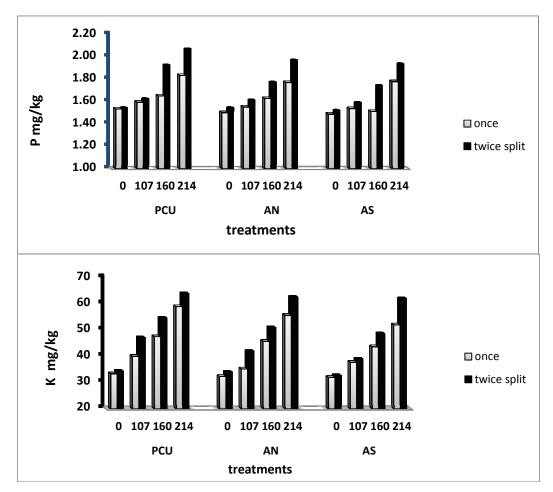


Fig.2. Effect of application of nitrogen sources, application times, and nitrogen fertilizer rates on nutrient availability in soil

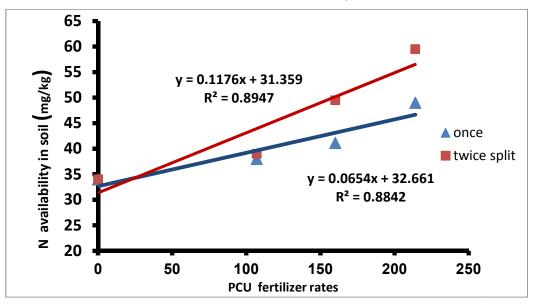


Fig.3. Interaction between Polymer-Coated Urea (PCU) fertilizer and nitrogen availability in soil

N sources	Time application	N Rates	Nutrie	ent uptak kg/feo	e in straw I	straw Nutrient uptake in seeds kg/fed			
			Ν	P	K	Ν	P	K	
AS	Once	0	6.41	0.47	18.26	19.19	2.39	2.76	
		107	10.19	0.74	27.38	30.63	2.66	6.50	
		160	13.58	0.98	36.28	40.53	3.52	8.59	
		214	19.52	1.42	52.29	58.91	5.12	12.47	
	Twice split	0	7.18	0.52	19.26	20.05	2.42	2.86	
		107	13.58	0.99	36.46	40.48	3.52	6.50	
		160	17.99	1.31	48.31	53.55	3.51	11.35	
		214	25.99	1.89	69.62	77.82	6.76	16.48	
AN	Once	0	6.71	0.47	18.26	19.47	2.42	2.94	
		107	11.49	1.13	33.99	33.89	3.32	6.89	
		160	15.23	1.50	45.04	44.84	4.39	11.00	
		214	22.00	2.16	64.91	65.16	6.38	13.22	
	Twice split	0	7.32	0.54	19.51	20.51	2.53	2.89	
		107	12.91	1.27	38.09	40.93	4.00	8.32	
		160	17.88	1.76	52.79	54.15	5.30	11.00	
		214	24.26	2.38	71.49	78.69	7.71	13.23	
PCU	Once	0	6.86	0.51	18.78	19.76	2.45	3.13	
		107	8.54	0.56	36.42	27.34	3.22	6.01	
		160	11.06	0.69	46.58	42.41	4.84	8.47	
		214	16.27	1.04	59.73	53.38	5.66	10.64	
	Twice split	0	7.89	0.58	20.81	20.80	2.58	3.26	
		107	16.72	1.01	62.61	40.39	4.12	8.02	
		160	21.49	1.56	66.09	63.61	6.38	12.29	
		214	30.17	2.55	78.66	84.18	8.58	19.20	
LSD 0.05	for N source		1.178	0.088	2.316	2.198	0.275	0.382	
Time Appl	ication		0.578	0.040	1.628	1.114	0.120	0.211	
N rates			0.852	0.072	2.317	2.325	0.245	0.444	
N source x	x T. Application		1.372	0.100	3.050	2.583	0.312	0.460	
N source x	x N rates		1.718	0.137	4.139	4.088	0.454	0.763	
N rates x	T. Application		1.190	0.096	3.262	3.053	0.323	0.583	
3 Factors	-		2.315	0.170	6.610	6.401	0.575	1.024	

Table 4. Effect of application of nitrogen sources, application times and nitrogen fertilizer rates
on nutrients uptake in grain and straw of wheat

AS= ammonium sulphate AN= Ammonium nitrate PCU=polymer coated urea

# Table 5. Effect of application of nitrogen sources, application times, and Nitrogen fertilizer rates on recovery N efficiency (%), physiological efficiency and agronomic efficiency of wheat

N sources	time application	N Rates	Recovery efficiency	Physiological efficiency	Agronomic efficiency
			(%)	(kg grain/kg N uptake)	(kg grain/kg N applied)
AS	once	0	0.00	0.00	0.00
		107	6.93	20.23	1.05
		160	8.65	24.40	1.58
		214	12.03	24.61	2.23
	twice split	0	0.00	0.00	0.00
	·	107	12.22	24.00	2.23
		160	13.46	24.56	2.50
		214	17.44	23.32	3.07

Hegab; AJSSPN, 3	3(3): 1-12, 2018; Article I	no.AJSSPN.44164
------------------	-----------------------------	-----------------

application	Rates	efficiency	efficiency	
		(%)	(kg grain/kg N uptake)	(kg grain/kg N applied)
once	0	0.00	0.00	0.00
	107	8.74	23.10	1.52
	160	16.57	25.19	3.12
	214	22.36	24.55	4.11
twice split	0	0.00	0.00	0.00
•	107	11.85	24.74	2.30
	160	21.61	25.01	4.11
	214	27.54	23.58	5.03
once	0	0.00	0.00	0.00
	107	9.05	44.40	3.29
	160	17.50	42.68	6.30
	214	21.03	33.42	5.49
twice split	0	0.00	0.00	0.00
	107	27.79	33.45	6.41
	160	36.77	28.94	8.08
	214	41.88	22.95	7.11
	twice split once twice split	107 160 214 twice split 0 107 160 214 once 0 107 160 214 twice split 0 107 160 214	$\begin{array}{cccccccccccccccccccccccccccccccccccc$	$\begin{array}{cccccccccccccccccccccccccccccccccccc$

AS= ammonium sulphate AN= Ammonium nitrate PCU=polymer coated urea

The linear regression showed a value of 31.359 by adding N fertilizer at one time (Fig. 3). However, this value increased to 32.661 when N fertilizer was splited at heading stage, this indicate that application of PCU had a potentiality to increase N content. This slowly released and steady supply of N may be responsible for greater use efficiency in PCU as reported by Tang et al. [38]. Yang et al. [39] endorsed that using controlled-release urea (CRU) in rice without additional fertilizer application during the growing season significantly increased N availability in the soil and improved yields by 13.6%–26.5%.

#### 4. CONCLUSIONS

Present study shows that the use of PCU is much better than conventional fertilizers: as the application of PCU plavs an important role for increasing crop productivity. Yield components, nutrients content and uptake by wheat were increased by using the PCU, compared to other fertilizers. Also, split application of fertilizers is more effective than one time application. The apparent recovery efficiency of N increased significantly by using the PCU source. Using only a rate of 50 or 75% of the recommended rate from PCU source gave recovery efficiency of N higher than applying 100% of the conventional source, with almost similar or higher yield. It is concluded that PCU fertilizers usina can reduce the amount chemicals wastage and hence. minimizes the pollution hazard. It can be recommended to cultivate wheat crop with 214

kg N/ha of PCU under two equal doses of split application to get the highest nutrients uptake and productivity under sandy soil of Sinai region, Egypt.

## COMPETING INTERESTS

Author has declared that no competing interests exist.

# REFERENCES

- Subbarao Ch. V, Kartheek G, Sirisha D. Slow release of potash fertilizer through polymer coating. Int. J. Appl. Sci. Eng. 2013;11(1):25.
- Raun WR, Johnson GV. Improving nitrogen use efficiency for cereal production. Agron. J. 1999;91:357-363.
- 3. Engelsjord ME, Fostad O, Singh BR. Effects of temperature on nutrient release from slow-release fertilizers. Nutrient Cycling in Agroecosystems. 1997;46:179-187.
- Blaylock AD, Kaufmann J, Dowbenko RD. Nitrogen fertilizer technologies. In: Stevens WB (ed.). Proceedings of the western nutrient management conference. Salt Lake City, UT. Potash and Phosphate Institute, Manhattan, KS. 2005;6:8-13.
- Agrium, Inc. How the Technology Works. Agrium, US, Inc. Denver, CO.; 2005. Available:<u>http://www.agrium.com/ESN/doc</u> <u>s/How Technology Works Can.pdf</u>
   Trent WT. Hopkins BG. Shiffler AK.
  - 5. Trent WT, Hopkins BG, Shiffler AK, Stephens S. Ch. Polymer coated urea in

Hegab; AJSSPN, 3(3): 1-12, 2018; Article no.AJSSPN.44164

potato production. Western Nutrient Management Conference. Salt Lake City, UT. 2007;7:169-175.

- Agrium, Inc. Agrium advanced technologies. ESN smart nitrogen product information. Agrium, Inc., Calgary, AB; 2011. Available:<u>http://www.smartnitrogen.com/en</u> vironmentally-smart-nitrogen-fertilizerproduct-overview.aspx
- 8. Hopkins BG, Rosen CJ, Shiffler AK, Taysom TW. Enhanced efficiency fertilizers for improved nutrient management: Potato (*Solanum tuberosum*). Crop Manage; 2008.

DOI: 10.1094/CM-2008-0317-01-RV

- Wilson ML, Rosen CJ, Moncrief JF. Potato response to a polymer-coated urea on an irrigated, coarse textured soil. Agron. J. 2009;101:897-905.
- 10. Nelson KA, Paniagua SM, Motavalli PP. Effect of polymer coated urea, irrigation, and drainage on nitrogen utilization and yield of corn in a claypan soil. Agron. J. 2009;101:681-687.
- 11. Wilson ML, Rosen CJ, Moncrief JF. Effects of polymer-coated urea on nitrate leaching and nitrogen uptake by potato. J. Environ. Qual. 2010;39:492-499.
- Blackshaw RE, Hao X, Brandt RN, Clayton GW, Harker KN, O'Donovan JT, Johnson EN, Vera CL. Canola response to ESN and urea in a four-year no-till cropping system. Agron. J. 2011;103:92–99. DOI: 10.2134/agronj2010.0299
- Ziadi N, Grant C, Samson N, Nyiraneza J, Be'langer G, Parent LE'. Efficiency of controlled-release urea for a potato production system in Quebec, Canada. Agron. J. 2011;103:60-66.
- 14. Bernard G, Noura Z, Cynthia G. Urea fertilizer forms affect grain corn yield and nitrogen use efficiency. Can. J. Soil Sci. 2012;92:341-351.
- Malhi SS, Soon YK, Grant CA, Lemke R, Lupwayi N. Influence of controlled-release urea on seed yield and N concentration, and N use efficiency of small grain crops grown on Dark Gray Luvisols. Can. J. Soil Sci. 2010;90:363-372.
- 16. McKenzie RH, Middleton AB, Pfiffner PG, Bremer E. Evaluation of polymer-coated urea and urease inhibitor for winter wheat in southern Alberta. Agron. J. 2010;102: 1210-1216.

- 17. Shehab El-Din TM, El-Shamy MEM. Wheat production in Egypt. Ministry of Agriculture, Egypt; 2003.
- Cottenie A, Verlso M, Kilkens L, Velghe G, Camerlynck R. Chemical analysis of plants and soils. Lab. Agroch. State Univ. Gent, Belgium; 1982.
- 19. Piper CS. Soil and plant analysis, Waite Agric. Res. Inst., Adelaide, S.A., Australia; 1950.
- 20. Jackson ML. Soil chemical analysis. Prentice Hall, England, UK; 1973.
- Dhank WC, Johnson GV. Testing soils for available nitrogen. In: Soil testing and plant analysis. 3<sup>rd</sup> ed., SSSA Book Series No.3, Westerman RL (ed.). Madison, WI: Soil Sci. Soc. of Am. J. 1990;127-139.
- Soltanpour PN. (). Use of ammonium bicarbonate - DTPA soil test to evaluate elemental availability and toxicity. Commun. Soil Sci. Plant Anal. 1985;16(3): 323-338.
- 23. Yadvinder S, Bijay S, Ladha JK, Khind CS, Khera TS, Bueno CS. Effects of residue decomposition on productivity and soil fertility in rice-wheat rotation. Soil Sci. Soc. Am. J. 2004;68(3):854-864.
- 24. Analytical software. Statistix Version 9, Analytical Software, Tallahassee, Florida, USA; 2008.
- Hou Z, Li P, Li B, Gong J, Wang Y. Effects of fertigation scheme on Nuptake and N use efficiency in cotton. Plant Soil. 2007;290:115–126.
- Kawakami EM, Oosterhuis DM, Snider JL, Mozaffari M. Physiologicaland yield responses of field-grown cotton to application of urea with theurease inhibitor NBPT and the nitrification inhibitor DCD. Eur. J. Agron. 2012;43(3):147–154.
- Geng J, Mac Q, Chenb J, Zhang M, Lia C, Yanga Y, Yanga X, Zhanga W, Liu Z. Effects of polymer coated urea and sulfur fertilization on yield, nitrogen use efficiency and leaf senescence of cotton. Field Crops Research. 2016;187:87–95.
- Nelson KA, Motavalli PP, Nathan M. Nitrogen fertilizer sources and application timing affects wheat and inter-seeded red clover yields on clay pan soils. Agronomy. 2014;4:497-513.
- 29. Henry DC, Mullen RW, Dygert CE, Diedrick KA, Sundermeier A. Nitrogen contribution from red clover for corn following wheat in western Ohio. Agron. J. 2010;102:210–215.

- Geng J, Ma Q, Zhang M, Li CL, Liu ZG, Lyu XX, Zheng WK. Synchronized relationships between nitrogen release of controlled release fertilizers and nitrogen requirements of cotton. Field Crop. Res. 2015;184:9–16.
- 31. Khan AZ, Ali B, Afzal M, Wahab S, Khalil SK, Amin N, Ping Q, Qiaojing T, Zhou W. Effects of sulfur and urease coated controlled release urea ondry matter yield, N uptake and grain quality of rice. J. Anim. Plant Sci. 2015;25(3):679–685.
- 32. Kiran JK, Khanif YM, Amminuddin H, Anuar AR. Effects of controlled release urea on the yield and nitrogen nutrition of flooded rice, Commun. Soil Sci. Plant Anal. 2010;41:811–819.
- Salvagiotti F, Miralles DJ. Radiation interception, biomass production andgrain yield as affected by the interaction of nitrogen and sulfur fertilization inwheat. Eur. J. Agron. 2008;28(3):282–290.
- Rehab H. Hegab. Bioavailability of some nutrients in Soil treated with organic wastes, PhD, (Soil Science) Ain Shams University; 2013.
- 35. Chen J, Fangbo C, Hairong X, Min H, Yingbin Z, Yuanfu X. Effects of single

basal application of coated Compound fertilizer on yield and nitrogen use Efficiency in double-cropped rice. Crop. J. 2017;5:265–270.

- Ellison E, Blaylock A, Sanchez C, Smith R. Exploring controlled release nitrogen fertilizers for vegetable and melon crop production in california and arizona. Western Nutrient Management Conference. 2013;10:17-22.
- Heiniger RW, Smith TA, Wiatrak P. The impact of the polymer coating nutrisphere<sup>™</sup> in increasing nitrogen use efficiency and corn yield. American Journal of Agricultural and Biological Sciences. 2014;9(1):44-54.
- Tang S, Yang S, Chen J, Xu P, Zhang F, Ai S, Huang X. Studies on the mechanism of single basal application of controlled release fertilizers for increasing yield of rice (*Oryza sativa* L.). Agric Sci China. 2007;6:586–596.
- Yang YC, Zhang M, Li YC, Fan XH, Geng YQ. Controlled release urea improved nitrogen use efficiency, activities of leaf enzymes, and rice yield, Soil Sci. 2012;76: 2307–2317.

© 2018 Hegab; This is an Open Access article distributed under the terms of the Creative Commons Attribution License (http://creativecommons.org/licenses/by/4.0), which permits unrestricted use, distribution, and reproduction in any medium, provided the original work is properly cited.

Peer-review history: The peer review history for this paper can be accessed here: http://www.sciencedomain.org/review-history/26495