

Journal of Experimental Agriculture International

Volume 45, Issue 6, Page 9-19, 2023; Article no.JEAI.97259 ISSN: 2457-0591 (Past name: American Journal of Experimental Agriculture, Past ISSN: 2231-0606)

# Effect of Agro-ecological Zones on the Agronomic Performance of Cowpea in the Central African Republic

Kola Doli Alain<sup>a\*</sup>, Zinga Innocent<sup>a</sup>, Kamba Mebourou Emmanuel<sup>a</sup>, Silla Semballa<sup>a</sup>, Yandja Prosper Simplice<sup>a</sup>, Longue Sokpe Dimitri<sup>a</sup>, Ballot Christiant<sup>a</sup>, Tocko Marabena Brice<sup>a</sup>, Koala Moustapha<sup>b</sup>, Tiendrebeogo Fidèle<sup>b</sup> and Neya Bouma James<sup>b</sup>

<sup>a</sup> Laboratoire des Sciences Biologiques et Agronomiques pour le Développement (Lasbad), Université de Bangui BP 1450, Avenue des Martyrs, Central African Republic. <sup>b</sup> Institut National de l'Environnement et de la Recherche Agricole (INERA), Burkina Faso.

# Authors' contributions

This work was carried out in collaboration among all authors. All authors read and approved the final manuscript.

#### Article Information

DOI: 10.9734/JEAI/2023/v45i62121

**Open Peer Review History:** 

This journal follows the Advanced Open Peer Review policy. Identity of the Reviewers, Editor(s) and additional Reviewers, peer review comments, different versions of the manuscript, comments of the editors, etc are available here: https://www.sdiarticle5.com/review-history/97259

> Received: 14/01/2023 Accepted: 15/03/2023 Published: 08/04/2023

Original Research Article

# ABSTRACT

Cowpea (*Vigna unguiculata* (L.) Walp.) is a legume cultivated and consumed in the Central African Republic. Few studies have been carried out on cowpea in the Central African Republic. For this reason, four local accessions (Kahkir, Gbarah, Aie-toung and Bambalassa) collected in different localities were evaluated at three different sites. Yield squares were laid out according to randomized block design with four replications. These accessions were selected on the basis of

<sup>\*</sup>Corresponding author: E-mail: kola.alain@yahoo.com;

J. Exp. Agric. Int., vol. 45, no. 6, pp. 9-19, 2023

quantitative parameters such as height, growth, number of pods, weight of pods (g), pod yield, haulm yield and seed yield. The data was subjected to analysis of variance (ANOVA). The results show that the seed yield, pod yield and haulm yield are statistically different among the four accessions studied. The emergence rate of all accessions was over 75%. The analysis of variance showed that height of the plants are significantly different compared to the study areas (p < 0.05). The study showed that all accessions were susceptible to viral diseases with a prevalence of more than 50 to 98%. The analysis showed that the Kahkir and Gbarah accessions were the best in pod, seed and biomass production and that the most productive sites were that of M'Baïki.

Keywords: Agronomic performance; local accessions; cowpea; field cultivation.

#### **1. INTRODUCTION**

Cowpea (Vigna unquiculata (L.) Walp. Fabaceae) is one of the seed legumes cultivated today in all the tropical and intertropical zones of Africa, Asia, Europe, the United States, Central and South America [1]. It is domesticated and cultivated in tropical Africa since Neolithic times. Diploid species with 2n= 22 chromosomes [2,3]. World production is 6.4 million tons of dry seeds, more than 80% of which are produced in Africa [4]. The annual cultivated area in the world amounts to more than 12.7 million hectares, of which 10.8 million hectares are in Africa [5]. Cowpea is suitable for cropping systems in many parts of Africa. It has a high protein content (20 to 25%), vitamin, mineral and high calorie content and occupies an important place in the diet of many populations [4,6]. Cowpea, due to its nutritional qualities, is an ingredient of choice for combating malnutrition and ensuring the development of livestock farming [7]. It is consumed from the seedling stage to the harvest, it is used in the preparation of several African dishes. It is a plant that is not very demanding on the quality of the soil, and which mainly needs heat and light for its development [8,9], probably due to high rainfall (>600 mm) in this region [10]. It is cultivated mainly in West Africa, which represents almost two thirds of world production, with Burkina Faso, Nigeria, Mali and Niger as the main producers; [11,12]. On the other hand, its production remains low in East Africa, particularly in Ethiopia, Tanzania and Uganda, and in Central Africa: Cameroon, Chad, the Democratic Republic of Congo and the Central African Republic [9]. In the Central African Republic (CAR), the best production of cowpea is recorded in the Sudano-Oubanguian zone which covers the prefectures of Ouham, Ouham-Pendé and Nana-Mambéré [13]. Cowpea represents a potential source of additional income and sometimes covers the immediate food needs of the family unit. However, despite its many benefits, cowpea has remained an underexploited crop and one of the most neglected crops in Central Africa [14,15]. The average yield of cowpea in the peasant environment is never mentioned in the statistics of the production of food crops which occupy 663,000 ha and are present in almost all Central African farms. In CAR, very little information is currently available on the distribution, genetic diversity, cultivation and consumption of cowpea. The development of a program of prospecting, collection and selection of elite varieties of cowpea is therefore essential. In this context, the MACOWECA project (Maize and Cowpea for Sustainable food and Nutrition Security in Western and Central Africa) funded by the African Union aims to study and build the conditions for greater insertion of cowpea in agricultural systems, in order to improve and popularize the cultivation of cowpeas. This study aims to assess agronomical parameters of local cowpea accessions in different agro-ecological area of the CAR.

#### 2. MATERIALS AND METHODS

#### 2.1 Agro-Ecological Characteristics of the Study Sites

The study was conducted in 3 sites corresponding to the forest, savannah and wooded savannah areas of the CAR. Localities of Yaloké (savannah area), Pissa (wooded savannah area) and M'Baïki (forest area) were selected to serve as pilot localities. The choice of these three localities is based on their geographical positions and their accessibility whose geographical coordinates are recorded in the Table 1.

#### **2.2 Plant Materials**

The plant material consists of four local accessions which were collected in cowpea production areas, particularly in the West and North-West in the Sudano-Guinean agro-ecological zone of the Central African Republic.

Site	Locality	Latitude	Longitude	Altitude (m)	Rainfall (mm)	Soil characteristics
Pissa	Pissa II	N 04°02'46,4"	E18°09'51,6"	372	1600	loamy-sandy
Mbaïki	ISDR	N 3°52'47"	E17°57'58,5"	343	1600	Hydromorphic, rocky and ferralitic
Yaloke	Zawa	N 05°22'37,4"	E16°57'10,7"	723	1400	loamy-sandy

Table 1. Agro ecological characteristics of the study sites

#### 2.3 Experimental Apparatus

The four-replicate block-file design was applied at all three sites. The experimental plots each have an area of 1296 m<sup>2</sup>. The elementary plots had an area of  $5m \times 5m = 25m^2$  with a spacing of 0.5m between the lines and 0.5m between the pockets on the line in order to reach a maximum density of 121 feet per plot or 1936 plants on 16 elementary plots. A spacing of 2m between the plots and 2m between the blocks, then 5m between the block and the border. The sowing of cowpea was carried out on June 6<sup>th</sup>. 2020 at ISDR, on June 9<sup>th</sup>, 2020 at PISSA 2 and on June 13<sup>th</sup>, 2020 at ZAWA. The seeds were sown in pure culture and 2 to 3 seeds were deposited per pocket. Maintenance care consisted of weeding and ridging. A total of 3 weedings were carried out from the 45<sup>th</sup> day after sowing (DAS), at an interval of 15 days from each. On 15 DAS, a thinning of one plant per pocket was done. Yield squares of 2m x 2m=4m<sup>2</sup> were placed inside each elementary plot. The following agromorphological parameters were measured: seedling emergence rate, plant size, number of mature pods, disease incidence, total fresh biomass, pod weight, number of branches and yield. The different agro-morphological parameters were are measured according to the recommendations of the pea descriptors [16].

# 2.4 Evaluation of the Severity of Viral Diseases

The various types of mosaic symptoms described by Palanga *et al.* (2017) were actually observed in the experimental field in the three study localities, namely vein mosaic, mottled or intervened, speckled mosaic and spotted mosaic. The degree of severity of leaf symptoms was assessed on the plants in observation plots with the Fargette scale [5,17] in the experimental sites. This scale includes five levels from 0 to 4. Thus, the score 0= no symptoms was defined; 1 = slight mosaics without deformation and covering less than 20% of the leaf surface; 2 = mosaics and chloroses covering about 50% of the leaf surface with sometimes deformation of

the leaf; 3 = mosaics covering most of the leaf accompanied by necrosis, deformation of the leaf blade; 4 = terminal stage characterized by the death of the plant. The Severity was calculated using the following formula: S= S: severity of symptoms dss: degree of severity of symptoms on leaf area of diseased leaves; Pt: number of diseased feet during the control period.

$$S = \frac{\sum_{i=1}^{25} dss}{Pt}$$

The prevalence of viruses was calculated using the following formula: P= Where, P: prevalence; Pt: number of diseased feet during the control period; N: total number of plants in the square.

$$P_{=}\frac{\sum_{i=1}^{25} Pt}{N}$$

#### 2.5 Statistical Analysis of Data

The agronomic performance data were compared between the cultivated varieties, at the end of the crop cycle, thanks to a generalized linear model following the Poisson distribution. The Chi-square test was used followed by a post hoc multi-comparison test (Bonferroni method) to compare the proportions of diseased plants at the end of the crop cycle. Two-way ANOVA was used to compare plant growth, numbers and weight of pods/seeds taking as factors locality and varieties grown. All these tests were done with the R software and the probability level for a significant difference of 0.05. In the graphs presented, the histograms accompanied by the different letters are statistically different (P<0.05).

# 3. RESULTS

#### 3.1 Plant Emergence Rate According to Agro-Ecological Zones

A high rate of seedling emergence was reported in the locality of M'Baïki with values greater than 95% in all accessions (Fig. 1). In Pissa, the emergence rates were higher than 93% with the exception of the Kahkir accession where a drop in the rate to 77% was observed, significantly lower than those of the other accessions in the different localities (P<0.05). In Yaloké, the rates were over 90%. Gbarah was the accession that had a high emergence rate in all localities (>96%).

#### 3.2 Height Growth of Accessions According to Study Sites

One month after sowing, plant height was less than 0.5 m in all accessions (Fig. 2). Two months after sowing, a difference in growth appeared by a weak evolution of the plants in the locality of Yaloké. At the third month, this trend became clearer with significant differences (P<0.0005). Indeed, the plants had a height of at least 2.5 m at the end of the crop cycle in Mbaïki and Pissa, while in Yaloké the height of the plants hardly exceeded 2 m (Fig. 2). The Gbarah accession reached a height of 3 m in the locality of Mbaïki even significantly exceeding its height in Pissa (P<0.005). The analysis of variance showed that the heights of the plants are significantly different compared to the study sites (p < 0.05). The Yaloke site shows poor plant height growth in the study sites (p < 0.005).

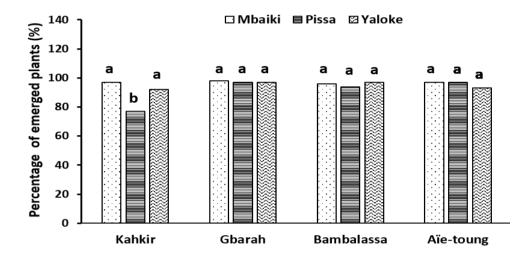


Fig. 1. Percentage of emerged plants in each local accessions studied (month of July) The best emergence rate was obtained with the gbarah (97%) and bambalassa (97%) accessions against the kahkir (92%) and aïe-toung (93%) accessions (P <0.05)

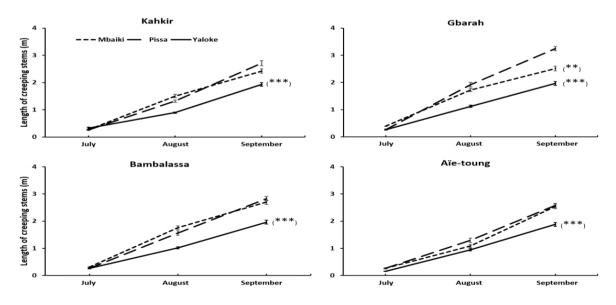


Fig. 2. Length of plant creeping stems in the study sites The heights were compared at the end of the crop cycle (september) taking the M'baïki site as a reference for these comparisons (two-factor ANOVA, \*P<0.05, \*\*P<0.005, \*\*\*P<0.0005)

#### **3.3 Number of Plant Branches**

The average number of ramifications was higher in M'Baïki (5.16 - 5.84 ramifications) than in Pissa (4.34 - 4.98 ramifications) and Yaloké (4.13 - 4.34 ramifications). No significant difference was established between the mean numbers of ramifications in the accessions and in the different localities (GLM with an error distribution of the Poisson family, P<0.05; Fig. 3).

#### 3.4 Prevalence of Viral Diseases

The prevalence of symptom-based viral diseases in Kahkir and Gbarah accessions remained stable at around 20% between July and August in M'baïki. The same trend can be observed with the accession of Aït-toung to Yaloké between July and August. Three months after sowing, the prevalence of diseases reached a significant proportion for all varieties and on all study sites with a variation of 50% to 98%. These results show that all varieties were susceptible to viral diseases. The statistical analysis of comparison does not show significant differences in the prevalence of viral diseases between the local accessions studied and the study sites (p<0.05) (Fig. 4).

#### 3.5 Severity of Symptoms in Fields

The severity of viral diseases based on symptoms in the Kahkir and Gbarah accessions remained stable below 1 between July and August in M'baïki. The same trend is observed with the Aït-toung accession in Yaloké in July and August. Three months after sowing, disease severity reached a significant proportion for all varieties and on all study sites and varied from 2 to 3.2. The statistical analysis of comparison does not show significant differences in the severity of viral diseases between the accessions studied and the study sites (p<0.05) (Fig. 5).

#### 3.6 Pod Yields

The weight of pods was higher in Pissa than in Mbaïki for the Gbarah and Aie-toung accessions with a significant difference. The Kahkir production accession gives the same Pissa. (100g/plant) in Mbaïki and The Bambalassa accession gives the same production (80g/plant) in Mbaïki and Pissa. The Kahkir accession produces better in M'baïki than the 3 other accessions. On the other hand, the Kahkir, Gbarah and Aie-tung accessions have the same level of pod production at Pissa, higher than that of the Bambalassa accession. It should be noted that in Yaloké production was nil for all the accessions tested during this period. This could be explained by the drop in rainfall in this area during this period (Fig. 6).

#### 3.7 Seed Yield

In M'baïki the best yield was obtained with the Kahkir accession (1.2 t/ha) followed by the other accessions which have a production of (0.9 t/ha). On the other hand, in Pissa, the Kahkir, Gbarah and Aie-toung accessions each have a yield of 1.3 t/ha followed by the Bambalassa accession which produces (0.9 t/ha) with a significant difference. Pod yields for all accessions showed the same trend as seed yields at both sites. This reveals a correlation between pod yield and seed yield. That is, the higher the pod yield, the higher the seed yield (Fig. 7).

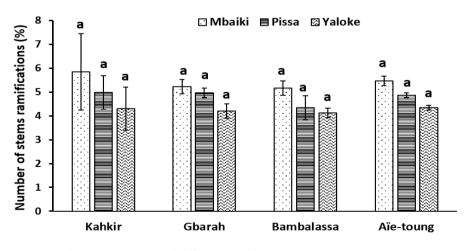
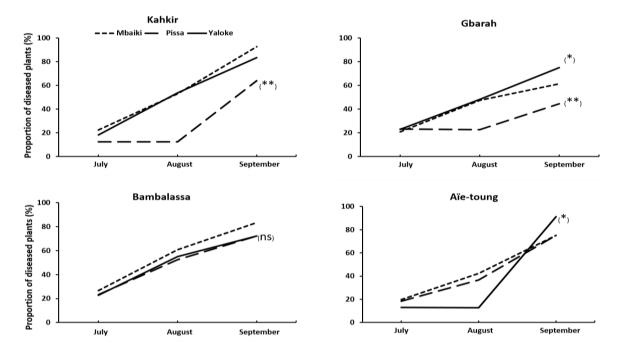


Fig. 3. Number of offshoots of the accessions studied

The number of ramifications is better in M'Baïki than in Pissa and Yaloké according to the generalized model with an error distribution of the binomial family (P<0.05)



**Fig. 4. Evaluation of the proportion of infected plants according to ecotypes and study sites** The proportions were compared at the end of the crop cycle, taking the locality of Pissa as a reference for these comparisons (two-factor ANOVA, \*P<0.05, \*\*P<0.005, ns= non-significant difference)

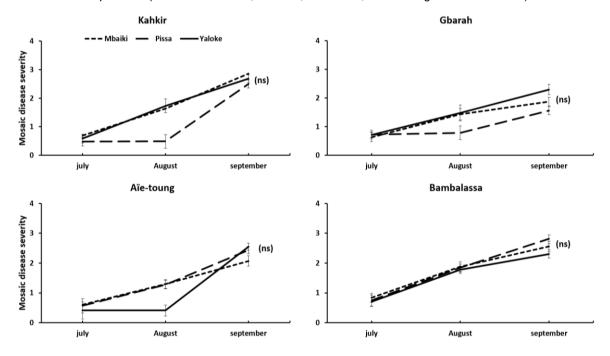


Fig. 5. The severity of viral diseases in the 4 cowpea accessions studied as a function of site and time

#### 3.8 Haulm Yield

The best biomass yield is obtained on the M'baïki site (5.9 g/plant) with the Kahkir, Bambalassa and Aie-toung accessions and followed by the Gbarah accession with a yield of 5.7 g/plant. In

Pissa, the Kahkir, Gbarah and Aie-toung accessions each produced 5g/plant more than the Bambalassa accession which had a haulm yield of 4.2 g/plant. In Yaloké, all the accessions generated the same haulm yield, which is 4.2g/plant (Fig. 8).

Alain et al.; J. Exp. Agric. Int., vol. 45, no. 6, pp. 9-19, 2023; Article no.JEAI.97259

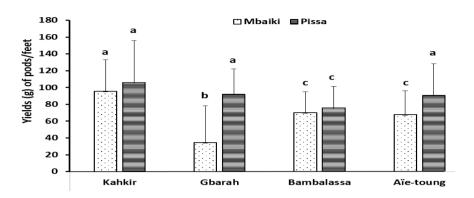


Fig. 6. Pod weight per plant in field yield plot

The values with the different letters are statistically different according to the generalized model with an error distribution of the binomial family (P<0.05)

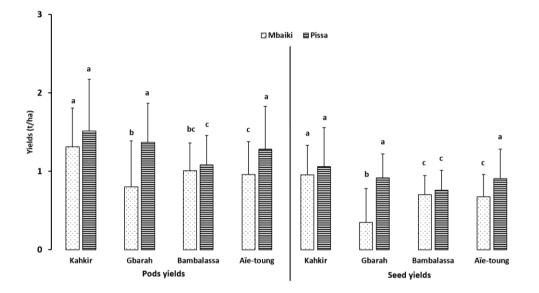
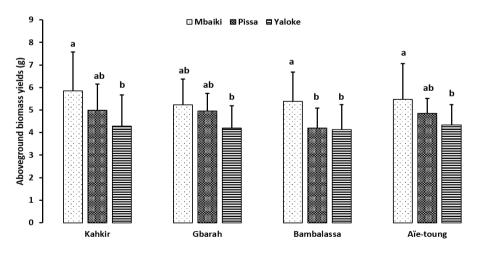
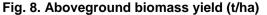


Fig. 7. Estimated pod yield (left) and seed yield (right) in tonne per hectare (t/ha) The values with the different letters are statistically different according to the generalized model with an error distribution of the binomial family (P<0.05)





The values with the different letters are statistically different according to the generalized model with an error distribution of the binomial family (P<0.05)

#### 4. DISCUSSION

In the Central African Republic, few studies have been carried out on cowpea. The objective of this work is to make a varietal selection on cowpea accessions. Four (4) accessions were used to carry out this work. These are Kahkir. Gbarah. Aie-toung and Bambalassa, all local accessions. The best survey rate was obtained with the and (97%) Bambalassa Gbarah (97%) accessions against the Kahkir (92%) and Aïe-Toung (93%) accessions with a Binomial family error distribution (P< 0.05). These studied accessions gave a good level of emergence rate which is higher than 75% which meets the standards. They are therefore comparable to those obtained by Joseph et al. [18] in the Congo in a rural setting. Three months after sowing, the growth of all the accessions combined varies from 2.5 m to 3 m on the Pissa and M'Baïki sites. On the other hand, in Yaloké, growth is homogeneous for all accessions at a value of 2 m, three months after sowing. These results can be explained by the fact that rainfall is regular in Pissa and M'Baïki than in Yaloké. Pissa and M'Baïki are located in the Guinea Forest agroclimatic zone with rainfall around 1600 m, while Yaloké is located in the Sudano-Oubanguien agroclimatic zone with rainfall around 1200 m and where the rain was interrupted over one month (august). The same observation is made by Diallo et al. [19] on voandzou in Ivory Coast. Some studies have shown that day length has variable effects on the vegetative and physiological development of cowpea [20,21], but our study could not provide clarification on this point aspect. The number of ramifications is better in M'Baïki than in Pissa and Yaloké according to the generalized model with an error distribution of the Binomial family (P<0.05). The presence of many nodules on the roots would have favored a good fixation of atmospheric nitrogen which would have induced a significant development of the fruiting branches and an abundant production of seeds and tops in the varieties [22-24]. Three months after sowing, the prevalence of diseases reached a significant proportion for all accessions and on all study sites. The lowest prevalence (50%) was obtained with the Gbarah variety in M'baïki and the highest (98%) with the Khakir variety in Pissa. The results of this study show that all accessions are susceptible to viral diseases [25]. The statistical analysis of comparison does not show significant differences in the prevalence of viral diseases between the local accessions studied and the study sites (p<0.05). Viral diseases are the basis of production loss [26,27]. Parameters such as environment and parasites generally have a direct influence on the vegetative growth, the reproductive phase and the yield of cowpea. The low yields observed in most of the accessions studied could be partly explained by the effects of agro-ecological zones which favor the emergence of diseases and the fluctuation of rainfall [5,28,29]. The results of this study show that the severity of the diseases reached a significant proportion for all the accessions three months after sowing. The statistical analysis of comparison does not show significant differences in the severity of viral diseases between the accessions studied and the study sites (p<0.05). These results revealed a positive correlation between the evolution of the prevalence and that of the severity on all the accessions studied. The weight in pods is better in Pissa than in Mbaïki for the Gbarah and Aie-toung accessions with a significant difference (p<0.05). The Kahkir accession has an identical production (100g/plant) in Mbaïki as in Pissa. The Bambalassa accession has an identical production (80g/plant) in Mbaïki as in Pissa. The Kahkir accession produces better in M'baïki than the 3 other accessions with a significant difference (p<0.05). On the other hand, the Kahkir, Gbarah and Aie-tung accessions have the same level of pod production at Pissa, higher than that of the Bambalassa accession. The results revealed that in Yaloké the pod production was nil for all the combined accessions tested during this period. This could be explained by the fall in rainfall in this area during this period or the prolongation of the drought (Omoigui et al., 2020) [30]. This could also suggest that the period chosen does not correspond to favorable conditions for cowpea production in this area [31-36]. The best seed yield was obtained with the Kahkir accession which produced 1.2 t/ha in Mbaïki and 1.3 t/ha in Pissa, followed by the Gbarah and Aie-toung accessions. This may be explained by the fact Kahkir presented better agronomical that parameters and a better tolerance to viral diseases reported.

#### 5. CONCLUSION

The study made it possible to evaluate the yields of seeds, haulms and pods of 4 local accessions in the experimental field. All of these results testify to the existence of significant diversity within the local cowpea accessions studied. The level of seed, pod and haulm yield were statistically different among the four accessions and the localities. High yielding local accessions such as Kahkir and Gbarah are good choices for breeding programs.

#### ACKNOWLEDGEMENT

We would like to thank the African Union for funding this regional project which covers three countries: Central African Republic, Côte d'Ivoire and Burkina Faso. We would like to thank all the scientific partners who agreed to participate in the implementation of this project, in particular Nagui Agroboua University in Côte d'Ivoire, INERA in Burkina Faso and the University of Bangui. We particularly thank the producers who assisted us in the realization of this work without forgetting the management team of the University of Bangui and the Central African authorities.

# **COMPETING INTERESTS**

Authors have declared that no competing interests exist.

# REFERENCES

- Neya BJ. Serology, pathogenesis, epidemiology and control of cowpea aphidborne mosaic virus (Cabmv) of cowpea (*Vigna Unguiculata* (L.) Walp.) transmitted by aphids (*Aphis craccivora, A.gossypii*) in Burkina Faso. Doctoral Thesis. 2011:153.
- Oumarou HI, Soumana A, Toulou B, Yamba B. Evaluation of seed and haulm yields of improved and local varieties of cowpea [*Vigna unguiculata* (I.) WALP.] in a school field and in a seed multiplication field in Karma (Niger). 2017:9.
- 3. Diouf T. Cowpea agrophysiology. Research engineer dissertation in Senegal. 2020:71.
- Mamadou S. The development potential of cowpea, beyond its grains, in the local markets of Mali. End of cycle memory. IPR/IFRA, Katibougou, Mali. 2021:38.
- Neya JB, Zida EP, Zinga I, Zemba P, Traore O. Pathogenic, serological and molecular characterization of cowpea mosaic virus (*Vigna unguiculata* (L.) Walp.) transmitted by aphids (CABMV) in isolates from Burkina Faso, Cameroon and the Central African Republic. International Journal of Biological and Chemical Sciences. 2019;13(1):382-398.
- 6. Neya BJ. Serological variability and epidemiological aspects of cowpea mosaic

virus (*Vigna unguiculata* (L) walp.) transmitted by aphids in Burkina Faso. DEA Dissertation, University of Ouagadougou. 2002:47.

- 7. Smale M, Theriault V, Vroegindewey R. Nutritional implications of dietary patterns in Mali. African Journal of Agricultural and Resource Economics. 2020;15(3):177-19.
- 8. Zougmore R, Kambou FN, Ouattara K, Guillobez S. Sorghum-cowpea intercropping: An effective technique against runoff and soil erosion in the Sahel (Saria, Burkina Faso). Arid Land Res Manag. 2000;14:329-342
- Cruz JF, Hounhouigan DJ, Havard M, Ferré T. Grain processing. Collection tropical agricultures in Pocket, Quæ, Presses agronomiques de Gembloux, CTA, Versailles, Gembloux, Wageningen. 2019:182.
- Omoigui LO, Kamara AY, Batieno J, Iorlamen T, Kouyate Z, Yirzagla J, Garba U, Diallo. Guide to cowpea production in West Africa. IITA, Ibadan, Nigeria. 2018:65.
- Essowè P, Darren PM, Serge G, Jean Z, Zakaria B, James BN, Mahamadou S, Oumar T, Michel P, Philippe R, Denis F.. Complete genome sequence of cowpea polerovirus 1 and cowpea polerovirus 2 infecting cowpea plant in Burkina Faso. Archives of Virology. 2017;162:2149-2152.
- Neya BJ, Zabré J, Millogo RJ, Guiko S, Konaté G. Propagation of the CAMV from infected seeds in three zones of Burkina. Plant Pathology Journal. 2008;7(1):75-85.
- 13. Ministry of State for Planning and Economy. Poverty Reduction Strategy Paper 2 (PRSP 2) 2011-2015. 2011:200.
- Yaya T, Mongokoné K, Souleymane, Yatty JK. Prospecting, collection and agromorphological characterization of voandzou morphotypes [*Vigna subterranea* (L.) Verdc. (Fabaceae)] from the savanna zone in Côte d'Ivoire. 2013:18.
- Baudoin JP, Camarena F, Lob AM. Improvement of four species of tropical food legumes: *Phaseolus vulgaris, P. coccineus, P. polyanthus and P. lunatus.* Intra and interspecific selection. What future for plant breeding; Dubois J. ed, Paris, France, John Libbey Euro text. 1995:31-49.
- 16. Useni S, Mayele K, Kasangij P, Nyembo KL, Boboy LL. Effects of sowing date and spacing on the growth and yield of cowpea (*Vigna unguiculata* L. WALP) in

Lubumbashi, Practical manual for sowing live in DR Congo: Chapter I. 2014;I:47.

- 17. Fargette D. Epidemiology of African cassava mosaic in Côte d'Ivoire. Ed. ORSTOM, Paris, collection Etudes et Thèse. 1987;203.
- Joseph Y, Jean JL, Julien GD, Marcel H, Parisse A. Adaptation of a cowpea cultivar (*Vigna unguiculata* (L.) WALP.) to the pedoclimatic conditions of Boundji (Republic of Congo). Africa Science. 2014; 10(1):217-225.
- Diallo H, Diallo S, Maiga Y. Study of the woody fodder sector in the district of Bamako. Global Scientific Journal. 2019;7(9).
- 20. Sossa EL. Back effect of cowpea (*Vigna Unguiculata*) fertilization and harvest residues on lowland rice production in a market gardening rice cropping system. Thesis for Obtaining the Diploma of Advanced Studies (DEA) in Agricultural Sciences. 2012:64.
- 21. Andargie M, Pasquet RS, Muluvi GM, Timko MP. Quantitative trait loci analysis of flowering time related traits identified in recombinant inbred lines of cowpea (*Vigna unguiculata*). Genome. 2013;56:289-294.
- François PMN, Lassina F, Brice EKD, Hortense AD, Christophe NK. Study of the yield components of six improved cowpea varieties (*Vigna unguiculata* (L.) WALP). Journal of Applied Biosciences. 2013;63: 4754-4762.
- Falalou H. Relevant physiological, biochemical and agronomic parameters for cowpea (*Vigna unguiculata* (L.) WALP.) improvement and adaptation programs to water deficit. Doctoral Thesis in Ecophysiology at UFRISVT, University of Ouagadougou. 2006;174.
- Gbaguidi AA, Assogba P, Dansi M, Yedomonhan H, Dansi A. Agromorphological characterization of cowpea varieties grown in Benin. Int. J. Biol. Chem. Science. 2015;9(2):1050-1066
- Neya BJ, Zida PE, Sereme D, Lund OS, Traore O. Evaluation of yield losses caused by cowpea aphid-borne mosaic virus (CABMV) in 21 cowpea (*vigna unguiculata* (L.) Walp.) varieties in Burkina faso. Pakistan Journal of Biological Sciences. 2015;18(7):304–313.
- Adam T. Contribution to the knowledge of cowpea diseases (*Vigna unguiculata* (L.) Walp.) in Niger with special mention to *Macrophomina phaseolina* (tassi) goid.

Doctoral Thesis, University of Niamey. 1986:117.

- 27. Habiba Y. Agronomic evaluation of some cowpea varieties for seed and haulm production and their resistance to the main enemies. Master's Thesis, University of Niamey, Niger. 2004:32.
- Charles KK, Harold RM, Mame CG, Marie CO, Jean FR, Ndiaga C, Rémi SP. Genetic diversity of traditional cowpea [*Vigna unguiculata* (L.) Walp.] varieties in Senegal: Preliminary study. Plant Genetic Resources Newsletter. 2007;152:33-44.
- 29. Abera G, Wolde ME, Bakken LR. Carbon and nitrogen mineralization dynamics in different soils of the tropics amended with legume residues and contrasting soil moisture contents. Biology and Fertility of Soils. 2011;18(1):66.
- Palm CA, Gachengo CN, Delve RJ, Cadisch G, Giller KE. Organic inputs for soil fertility management in tropical agro ecosystems: Application of an organic resource database. Agriculture Ecosystems and Environment. 2001;83: 27–42.
- Hoa NTL, Thao TY, Lieu P, Herridge DF. N2 fixation of ground nut in the eastern region of South Vietnam. In: Inoculants and Nitrogen Fixation of Legumes in Vietnam. Herridge, D.ed. ACIAR Proceedings 109th, ACIAR, Australia. 2002:19-28.
- 32. Desjardins RL, Smith WN, Grant B, Janzen H, Gameda S, Dumanski J. Soil and crop management and the greenhouse gas budget of agro systems in Canada. In: Stott DE, Mothar RH, Steinhardt GC. (eds), Selected Papers from 10th International Soil Conservation Organization Meeting on Sustaining the Global Farm. USDA-ARS National Soil Erosion Research Laboratory. Purdue University. 2001:476-480.
- 33. James BN, Elisabeth PZ, Innocent ZPZ, Oumar T. Pathogenic, serological and molecular characterization of cowpea mosaic virus (*Vigna unguiculata* (L.) Walp.) transmitted by aphids (CABMV) in isolates from Burkina Faso, Cameroon and the Central African Republic. Int. J. Biol. Chem. Science. 2019;13(1):382-398.
- 34. Lal R, Bruce JP. The potential of world cropland soils to sequester C and mitigate the greenhouse effect. Environmental Science and Policy. 1999;2(2):177–185.

Alain et al.; J. Exp. Agric. Int., vol. 45, no. 6, pp. 9-19, 2023; Article no.JEAI.97259

- 35. Shanko D, Andargie M, Zelleke H. Interrelation ship and path coefficient analysis of some growth and yield characteristics in cowpea (*Vigna unguiculata* L. Walp) genotypes. Journal of Plant Sciences. 2014;2(2):97.
- Stoilova T, Pereira G. Assessment of the genetic diversity in a germplasm collection of cowpea (*Vigna unguiculata* (L.) Walp.) using morphological traits. African Journal of Agricultural Research. 2013;8(2):208.

© 2023 Alain et al.; This is an Open Access article distributed under the terms of the Creative Commons Attribution License (http://creativecommons.org/licenses/by/4.0), which permits unrestricted use, distribution, and reproduction in any medium, provided the original work is properly cited.

Peer-review history: The peer review history for this paper can be accessed here: https://www.sdiarticle5.com/review-history/97259